Journal Pre-proof

Flammability trends for a comprehensive array of cladding materials

Martyn S. McLaggan, Juan P. Hidalgo, Jeronimo Carrascal Tirado, Michael Heitzmann, Andres Osorio, José L. Torero

PII: S0379-7112(20)30093-X

DOI: https://doi.org/10.1016/j.firesaf.2020.103133

Reference: FISJ 103133

To appear in: Fire Safety Journal

Received Date: 17 January 2020

Accepted Date: 28 April 2020

Please cite this article as: M.S. McLaggan, J.P. Hidalgo, J.C. Tirado, M. Heitzmann, A. Osorio, José.L. Torero, Flammability trends for a comprehensive array of cladding materials, *Fire Safety Journal* (2020), doi: https://doi.org/10.1016/j.firesaf.2020.103133.

This is a PDF file of an article that has undergone enhancements after acceptance, such as the addition of a cover page and metadata, and formatting for readability, but it is not yet the definitive version of record. This version will undergo additional copyediting, typesetting and review before it is published in its final form, but we are providing this version to give early visibility of the article. Please note that, during the production process, errors may be discovered which could affect the content, and all legal disclaimers that apply to the journal pertain.

© 2020 Published by Elsevier Ltd.



1 Flammability trends for a comprehensive array of cladding materials

- 2 Martyn S. McLaggan^{a*}, Juan P. Hidalgo^a, Jeronimo Carrascal Tirado^a, Michael Heitzmann^b,
- 3 Andres Osorio^a, José L. Torero^c
- 4 ^aSchool of Civil Engineering, The University of Queensland, St Lucia QLD 4072, Australia
- ^bSchool of Mechanical & Mining Engineering, The University of Queensland, St Lucia QLD
 4072, Australia
- ^cSchool of Civil, Environmental and Geomatic Engineering, University College London, London
 WC1E6BT, United Kingdom
- 9 *Corresponding author, <u>martyn.mclaggan@uq.edu.au</u>
- 10

11 Highlights:

- Organic content is shown to correlate poorly with fire performance
 - Residue in an inert atmosphere may be useful for rapid screening purposes
- Cladding materials within generic categories behave very differently
- Specific cladding materials with potential low flame spread are highlighted
- 16

13

17 Abstract:

The flammability of materials is a key component of modern cladding fires. Vertical flame 18 spread is a complex phenomenon which is, amongst others, a function of thermal inertia, ignition 19 temperature, and heat release. The recently published Cladding Materials Library contains the 20 needed flammability data to help engineers perform fire risk assessments on buildings. Cladding 21 22 fire research has previously generally focused on expensive and time consuming full-scale 23 testing, or on the chemical composition, with little regard to the flammability or other 24 performance metrics. Here we show common trends in the ignition and burning behaviour for cladding materials in a systematic bench-scale study using the Cladding Material Library. The 25 organic content is shown to be a poor indicator of the fire performance, as represented by the 26 27 heat release rate. A simple and highly conservative model indicates the relative behaviour of a diverse range of cladding materials. This analysis supports competent engineers to select which 28 specific buildings require further investigation based on performance, and to aid development of 29 remediation solutions. The differences within categories of materials, e.g. high-pressure 30 laminates, are large and thus the performance should be tailored for the specific building 31 material. This work complements but does not replace full-scale system testing. 32

33

- 34 **Keywords:** modeling; risk assessment; performance-based design; flame spread; fire growth;
- 35 ignition; heat release rate; hazard evaluation; façade fires

37 1. Introduction

- 38 Cladding fires are a modern problem which challenge the classic fire safety strategy. The
- 39 traditional fire safety strategy in buildings relies on the concept that there is no vertical spread of
- 40 fire. This was typically prevented through the use of vertical compartmentation and non-
- 41 combustible materials to prevent upward or downward spread of flames. Fire spread between
- 42 neighbouring buildings is also heavily influenced by the material selection in a façade system.
- 43 Within a building, different levels are also connected by stairwells which are heavily protected to
- 44 ensure safe egress and prevent the spread of smoke.
- 45 The use of modern materials and systems has challenged that strategy. The introduction of
- 46 flammable materials whose behaviour is not quantified or integrated into the strategy therefore
- 47 represents an unknown and unaccounted for fire risk. The use of these materials globally has
- 48 been rampant across the last 2–3 decades with little to no consideration for how the fire strategy
- 49 of a building is influenced by this. The Queensland Government requires the investigation of all
- 50 buildings which were built or renovated after 1994 [1].
- 51 Aluminium composite panels (ACPs) have been receiving much focus in the cladding fire
- 52 challenge, and the remediation and mitigation efforts have been heavily concentrated on these
- 53 materials. Fundamentally, ACPs are the symptom of a larger problem, and the fire risk of other
- 54 flammable components within a cladding must equally be assessed. These include high-pressure
- 55 laminates, timber claddings, weatherproof membranes, and insulation. The problem is
- 56 particularly difficult as these materials are included as part of a system which has interactions
- 57 between components, and introduces the issue of elements such as mechanical fixings. Many of
- 58 the remediation strategies around the world have yet to address whether or not non-ACP
- 59 materials pose a risk for the specific buildings they are included within.
- 60 In Queensland, a framework [2] was developed to deliver the needed flammability data to fire
- 61 engineers who were tasked with performing initial fire risk assessments for buildings. This
- 62 framework arms engineers with the basic data needed to make assessments for the remediation
- and investigation of existing buildings. The data collected from all publicly-owned buildings in
- 64 Queensland, Australia is published in the Cladding Materials Library [3], and contains the
- 65 chemical composition, thermal degradation, heat of combustion, ignition characteristics, burning
- 66 behaviour, and flame spread. The complexity of the database is such that guidance is provided to
- 67 practitioners to describe its usage and interpretation [4] so that the data is used correctly.
- 68 This has resulted in an extensive database of common cladding materials, and gives insight into
- 69 the performance of the materials being used in actual buildings. A plethora of data is available to
- 70 be analysed to assess cladding materials and their relative performance. This acts as a first step to
- aid choices in remediation and investigation, but it does not substitute full-scale testing. The goal
- is to enable rational decision-making, as all combinations of systems cannot realistically be
- tested at full-scale and sophisticated models have not been validated in this space.
- 74 The aim is to understand the ignition and flammability of common cladding materials, and
- 75 whether there are performance metrics which can be used. To achieve this, materials encountered
- in the Cladding Materials Library [3] are studied and the key trends between different materials
- are noted. This is used to assess whether a commonly used chemical composition metric in
- Australia is appropriate for assessing cladding materials. A simple model is applied
- conservatively to help gain insight into the potential relative performance of different materials.

80 2. Materials

- 81 The materials in this project are taken from publicly owned buildings in Queensland, Australia.
- A total of 1,091 samples were taken, of which detailed flammability testing was performed on 20
- 83 materials. These materials are all published in the Cladding Materials Library [3]. The sample
- 84 preparation techniques and methods used to test the samples are described briefly below, and a
- full description [5] and an examination of the sensitivities [6] can be found elsewhere.
- 86 Samples were initially either taken in the form of 40 mm diameter discs removed from buildings
- using a hole-saw, or as 1×1 m² sheets taken from buildings. The encapsulation for all samples
- 88 was removed, and testing was focused solely on the core material. This was so that the
- 89 fundamental material behaviour could be assessed, without the added complications of
- 90 composite effects which would be present in full products. This means that the aluminium skin
- 91 was removed from ACPs, and the metal sheet was removed from insulation sandwich panels.
- 92 The fire behaviour of products is an added level of complexity which can be studied later, and is
- 93 outwith the scope of this work.
- 94

95 **3. Methods**

- 96 Thermogravimetric Analysis (TGA) was performed using a Netzsch STA449 F3 Jupiter (ISO
- 97 11358-1 [7]). A heating rate of 20 °C min⁻¹ was used in a range from 50–800 °C, with one test in
- air and one test in nitrogen, each with a gas flowrate of 150 ml min⁻¹. Sample mass was 10.1 ± 0.4
- mg (error as standard deviation across 1,238 tests) for ACPs, and the mass was reduced for light
- 100 weight insulations or materials where insufficient mass could be collected, e.g. adhesives.
- 101 Alumina (Al_2O_3) crucibles with a volume of 70 μ L and no lid were used. Results are in the form
- 102 of mass and mass loss as a function of temperature, and the mass residue.
- 103 Quantitative material identification for all the materials presented in this paper has been
- 104 performed [5,6] but is not presented here.
- 105 The heat of combustion was obtained using bomb calorimetry (ISO 1716 [8]). Three trials were
- 106 performed in a Parr Instruments Calorimetric Thermometer Model 6772, and the result presented
- as an average and standard deviation. For materials that did not readily ignite, a material with a
- 108 known heat of combustion benzoic acid was used to ensure ignition and that sufficient energy
- 109 was released. The heat contribution of the benzoic acid was then removed afterwards.
- 110 The critical heat flux was determined using a conical heater supplied by Fire Testing Technology
- 111 (East Grinstead, UK). This was according to Annex H of ISO 5660 [9] but without gas analysis
- 112 or a load cell. Samples of $100 \times 100 \text{ mm}^2$ were exposed to a range of heat fluxes until there was
- 113 at least one case with ignition and one case of no ignition, separated by at most 1.0 kW m^{-2} .
- 114 Flammability testing was performed in an ISO 5660 cone calorimeter [9] supplied by Fire
- 115 Testing Technology (East Grinstead, UK). Heat fluxes of 35, 50 and 60 kW m⁻² were used with
- 116 two repetitions of each. In some cases 80 kW m^{-2} was used to give a wider spread of results. A
- 117 wire mesh with a metal retaining frame was used in all tests due to the expansion of many
- 118 materials, and the standard was otherwise followed. Ceramic wool was used as insulation at the
- 119 rear surface, and replaced between tests. The results presented are the heat release rate as a
- 120 function of time, mass as a function of time, total energy released, time to ignition, peak heat

release rate, and the mass residue. Additionally, the ignition temperature, total heat transfer

122 coefficient at ignition, and apparent thermal inertia were calculated using the method outlined by123 Long *et al.* [10].

124

125 **4. General heat release results**

126 The Cladding Materials Library is currently in the form of a database which is free and open to access, which means any materials referred in this manuscript can be referred to at any time. The 127 materials must be summarised in some form to aid discussion, analysis and comparisons. The 128 129 materials have been grouped into basic categories where there is a degree of commonality (Table 1) - for example, charring materials with a specific physical form - but the behaviour within 130 131 these categories is still wide. The intention of the summary then is to aid discussion and is not a classification. If the materials are to ultimately be classified, then this should be done based on 132 identified performance metrics which are deemed suitable. The samples IDs refer to aluminium 133 composite panels (ACPxx), insulation (INSxx), sarking or weatherproof membranes (SRKxx), or 134 "other" materials (OTHxx). 135

136 The descriptions in this manuscript generally do not refer to the full chemical composition as it is

137 not needed for the level of comparisons made here. Nonetheless, the chemical compositions are

138 all available in the database [3].

139 The heat release rate as a function of time gives an indication of the relative and distinct

140 behaviours of different cladding materials (Fig. 1). A short description of each category is given,

141 indicating the general trends of the materials in each category. For the sake of clarity, only

142 results for a single incident heat flux, 50 kW m^{-2} , are presented at this stage. The influence of

143 incident heat flux is presented in a later section. Two repetitions are presented for each material.

144

Table 1. Summary of basic categories of materials in the library.

Material description	Shorthand label	Sample IDs	
ACPs with an organic core and may contain fire retardants, inorganic fillers, processing aides, etc.	ACPs	ACP01, ACP02, ACP03, ACP05, ACP07, ACP09, ACP11, ACP15	
Materials with only a thin layer of organic material	Thin film	ACP06-S1, ACP10, SRK01- S1	
Thermosets, generally aromatic compounds containing combinations of phenol resin and cellulose	Aromatics	ACP04, OTH01, OTH04	
Insulation materials	Cellular	INS01, INS02, INS05, INS06	
	Non-cellular	INS03, INS04	

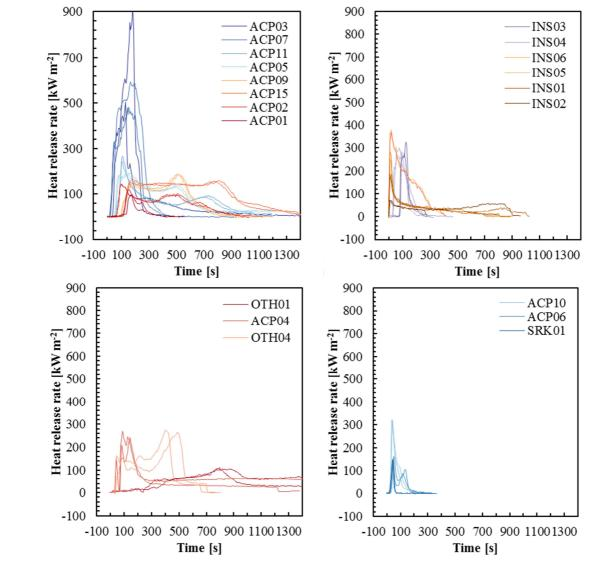
145

147 Materials which are pure or nearly pure thermoplastics behave as non-charring solids, such as

ACP03 and ACP07. These are characterised by very rapid burning rates (500–900 kW m⁻² heat

¹⁴⁶ ACPs have a wide range of burning behaviour depending on their formulation (Fig. 1, top left).

- 149 release), no residue, and short burning durations (300 s). ACPs containing inorganic filler tend to
- have lower heat release (100–275 kW m⁻²) and longer burning durations (400–1400 s). Some of 150 the ACPs behave similar to charring materials as a char layer builds up and insulates the
- 151 underlying virgin material from external heat. In general, the heat release for most of these 152
- materials is nonetheless relatively consistent throughout the duration of flaming.
- 153



154



156 Fig. 1. Heat release rate per unit area as a function of time for ACPs (top left), insulations (top right), aromatics (bottom left) and thin film samples (bottom right). 157

A number of key trends are noted for insulation materials (Fig. 1, top right). The total energy 158 released by these materials, as indicated by the integral of the heat release, can be seen to be 159 substantially lower than ACPs despite much larger sample thicknesses (up to 100 mm compared 160 161 to up to 6 mm for ACPs). This is partially due to the low density of modern insulation materials leading to low sample mass. For cellular materials, the extremely low thermal inertia causes the 162 surface to heat rapidly, and ignition is achieved quickly [11]. These have strong charring-like 163 164 behaviour, with a relatively short peak heat release followed by significant decay for the

remaining duration of the test. Once a critical char depth is established, insufficient heat can reach the virgin fuel to generate adequate pyrolysis gases, and hence extinguishment occurs.

167 The two non-cellular insulations – INS03 and INS04 – both undergo melting and otherwise

168 behave as non-charring thermoplastics. The melting leads to regression of the surface from the

169 heat flux of the cone, and thus a lower heat exposure is experienced. Consequently, the results

are somewhat lower than what may be deemed the true values. This behaviour, epitomised by

171 expanded polystyrene, is encountered regularly in the literature [12,13].

The aromatic formulations all generally behave as charring materials. The behaviour of the threematerials is still nonetheless quite varied, depending on the ratio of cellulose to phenol resin, and

174 on the binder used. The best performance is observed in OTH01 which is a high pressure

175 laminate with a phosphorous-based compound. Its higher density and inorganic additive lead to a

significantly longer ignition time, with a consistently low rate of heat release due to the lower

177 thermal inertia and increased charring respectively. The other two materials both ignite more

178 rapidly and have distinct peaks. From this, it is clear that the aromatic-based formulations have a

179 wide range of performance.

180 Finally, the heat release of materials where the organic component is only a thin layer are shown.

181 ACP06 and ACP10 consist of a thin layer of adhesive binding an aluminium profile to two

182 encapsulating aluminium sheets. The final material in this group, SRK01, is a weatherproof

183 membrane comprising a layer of polypropylene with an aluminium backing, and interwoven

184 glass fibre reinforcement. The materials in this category are somewhat distinct in their physical

185 geometries, but ultimately the thin layer of thermoplastic polymer leads to sharp heat release

186 before the material is quickly consumed and no fuel remains to sustain the flame.

187

188 **5. Trends in ignition**

189 Ignition is a key risk for flame spread propagation. The two major parameters which affect the 190 time to ignition are the ignition temperature and the thermal inertia. The latter term is obtained

191 from cone calorimeter tests performed at different incident heat fluxes, and is a measure of how

rapidly a material heats up. For the case of materials with extremely low thermal inertias, such as

insulations, then the ignition is rapid regardless of the ignition temperature. The thermal response

parameter (TRP) is a function of these two terms (defined later in Eq. (5), and is thus used to

give a more generic assessment of the relative performance of different materials [14]. Each of

these parameters – critical heat flux, ignition temperature and apparent thermal inertia – is

197 plotted against organic content in Fig. 2 for all the materials.

198 The critical heat flux for the majority of ACPs lies within the range of 13–18 kW m⁻², and has

199 little to no dependence on the organic content expressed as a percentage (Fig. 2, top left).

200 Organic content here refers to carbon-based material, and includes materials such as polymers

and waxes. This is used in preference to terms such as "polyethylene content", as this is only a

single example of a polymer, and there are likely to also be other minor components present such

as lubricants and processing aides which contribute to the equally flammability. One of the major

204 outliers for this trend is ACP15, which has predominantly Mg- and Ca-based inorganic

205 components, such as magnesium hydroxide, magnesium carbonate and calcium carbonate. X-ray
 206 Diffraction (XRD) was used to characterise the inorganic composition of crystalline materials in

- 207 more detail [6]. This showed that compared to another similar ACP with Mg-based inorganics
- (ACP05), ACP15 had lower magnesium hydroxide, but higher calcium carbonate, and additional 208

OTH01

OTH04

ACP04

INS0

1

INS03

ACP03

0.8

- Si-based inorganics such as kaolinite, which is a form of clay, and quartz. These appear to 209
- significantly improve the critical heat flux (28.0 kW m⁻² compared to 16.8 kW m⁻² for ACP05) 210
- despite the similar total organic content, and this would be is beneficial to be able to resist 211 212
- ignition and flame spread. 50 2.0 OACP Þ **O** ACP09 45 □ Aromatic OTH01 ▲ Cellular **O** ACP02 40 Critical heat flux [kWm-2] ◆ Non-cellular 35 INS03 **O** ACP01 O ACP01 O ACP15 30 O ACP05 ACP04 O ACP15 O ACP11 25 INS01 INS04 -ACP03 20 ACP09 00 ACP11 INS02 📥 ACP07 O INSO6 **O** ACP05 15 ACP02 OACP ACP07 O INS04 10 □ Aromatic INS05 ▲ Cellular INS05 INS06 5 OTH04 Non-cellular INS02 0 0.0 0 0.2 0.4 0.6 0.8 1 0 0.2 0.4 0.6 Organic content [-] Organic content [-] 213 700 OTH01 600 O ACP01 O ACP15 ACP09 500 ⁵⁰⁰ ²⁰⁰ **O** ACP02 INS03 - ACP05 ACP04 ACP11 OTH04 INS04 O ACPO 200 OACP INS06 □ Aromatic INS05
- 214

215 Fig. 2. Polymer content against critical heat flux for flaming ignition (top left), apparent thermal inertia (top right), and TRP (bottom). 216

0.4

Organic content [-]

INS02

0.6

INS01

1

0.8

- There is a wide range of apparent thermal inertias, as calculated from the time to ignition across 217
- a range of heat fluxes in the cone (Fig. 2, top right). This is primarily due to the modern 218

▲ Cellular

0.2

Non-cellular

100

0

- 219 insulation materials, which have extremely low thermal inertia in order to reduce building energy
- usage and improve sustainability. Polyethylene normally has a reasonably low thermal inertia, as 220
- 221 represented by ACP03 and ACP07, but this is substantially increased by the addition of
- inorganic components, as represented by the other materials in the ACP grouping. There is 222

however no linear trend, and all the materials with fire retardants or inorganic fillers have

increased thermal inertia. It is surprising that ACP01, which is predominantly inorganic andwould be expected to contain highly dense materials with high thermal conductivity, is within a

group with the other ACPs. The aromatics reasonably fall in the same ranges as ordinary ACPs.

227 TRP ultimately gives the best indication for resistance to ignition since it combines both

parameters (Fig. 2, bottom). Here, the ACPs at both the extreme ends of the range (ACP01 at

low polymer content and ACPs 03 and 07 at the high end) show distinct differences in

behaviour. The low thermal inertia of polyethylene results in a reduced TRP, where the critical

heat flux for the ACPs is similar. The extremely low thermal inertia of the foams is reflected in the TRP, leading to very short ignition times, in the region of 1-10 s. The phenolic composite

OTH01 performs extremely well, with the highest TRP of all materials. This is despite the fact

that its composition is overwhelmingly organic. This highlights one of the issues in using the

organic content as a metric for assessing the viability of cladding materials. The reasonably high

236 TRP of INS03 is most likely an artefact of its melting behaviour, and in larger-scales it might not

237 be expected to perform so well. Overall, many of the ACPs have reasonable resistance to ignition

- 238 compared to other materials in the façade, such as insulation and various thermoplastics.
- 239

240 **6. Trends in burning behaviour**

241 The trends in the burning behaviour are shown for all the cladding materials. In each case, the

data is presented for an incident heat flux of 50 kW m^{-2} . The data was plotted for other heat

- fluxes but there were no significant changes in the trends. Nonetheless, the effect of the incident
- heat flux is covered in a subsequent section.

A reasonable trend in the organic content against peak heat release rate is observed for ACPs

246 (Fig. 3, top left). The organic content has been one of the common methods for rapid assessment

of cladding materials. There are still large disparities in the heat release for materials with

248 relatively low organic contents (mass fraction <0.35). The difference for ACP02 and ACP11 –

249 which both contain aluminium hydroxide in the same proportion but ACP02 includes vinyl

acetate in its polymer matrix – is in the order of a 100% increase for the peak heat release rate.

- This 100% increase illustrates the problem with using organic content as an indicator of fire
- 252 performance.

253 Most notably however, the shortcoming of using the organic content can be seen for all the non-

ACP materials. The heat release rate for all these materials is significantly lower than the pure

thermoplastic ACPs (ACP03 and ACP07) despite the fact they have similar or the same organic

contents. The most extreme cases of this are for a phenolic composite (OTH01) and a foam

(INS02) where the heat release is only in the range of 75–125 kW m⁻². The coefficient of

determination, R^2 , of a linear trend for all materials is 0.168 but this is not plotted for clarity.

A more generalised correlation can be found by plotting the TGA residue at 800 °C in an inert

atmosphere against the peak heat release rate (Fig. 3, top right). The coefficient of determination

for the same materials as above (i.e. all except thin film) is improved to 0.653. This may be more

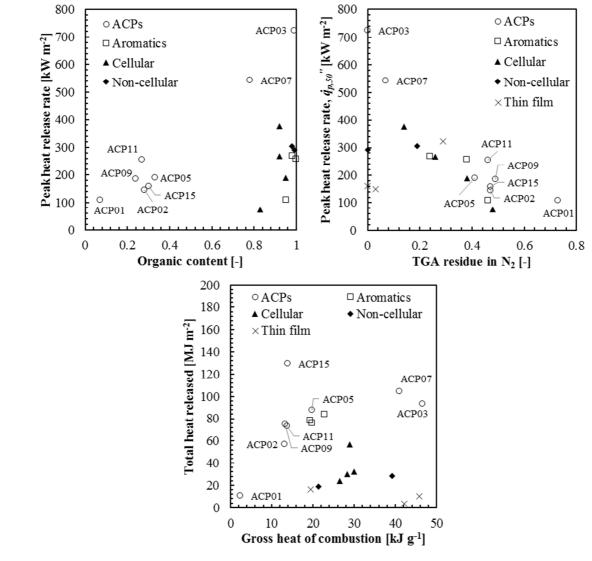
262 effective as a rapid screening evaluation, but still has limitations. This improvement in the

263 correlation is due to the fact that the propensity for char formation is taken into consideration.

264 This is beneficial for fire performance, as the heat feedback from the flame is inhibited by the

insulating properties of the char. This is mainly beneficial over long periods but is still well
 reflected in the peak heat release rate as the char layer is developing during the initial stages of

- heat exposure. The ACPs are shown to have the highest residues, most likely due to the very
- 268 large quantities of fire retardant included to adequately improve their performance.
- 269 Overall, for a rapid initial assessment using low cost methods then it appears that the residue in
- an inert atmosphere is suitable for obtaining an estimation of the peak heat release of a material.
- TGA tests are more rapid than cone calorimeter tests, require less material from buildings, and
- 272 require less sample preparation, thus requiring less labour. Nonetheless, the screening would be
- as a means to cross-reference to the fire performance and would not be adequate by itself.



275

274

Fig. 3. Flammability trends of organic content against peak HRR (top left), inert residue at 800 °C against peak HRR (top right), and heat of combustion against the total heat released (bottom).

A breakdown in the trend can be seen for the thin film materials, and for one of the non-cellular insulations (Fig. 3, top right). For the thin films, the depth of the polymer layer is such that the 280 burning rate cannot reach a maximum steady rate of burning. The flame growth following

ignition is a feedback loop where heat from the flame increases the rate of volatiles generated. 281

282 which increases the flame heat flux. When the polymer layer is thin, then this process is not able

to reach a steady state and instead a decay phase initiates and extinction is reached rapidly. 283

284 Finally, the gross heat of combustion is shown against the total heat released (Fig. 3, bottom).

The gross heat of combustion is a parameter which gives the total possible energy that can be 285

released by a material under ideal conditions, and includes condensation of moisture vapour. 286

- 287 While the net heat of combustion may be more pertinent, the gross heat of combustion is used in this comparison for simplicity. There appears to nonetheless be little correlation between the 288
- gross heat of combustion and the total heat released, suggesting that there are a large number of 289
- 290 other phenomena which are complicating the analysis. One of these is likely to be combustion

291 inefficiency, where insufficient oxidiser can reach the fuel surface in the cone calorimeter test.

292 The rate of energy released is then reduced compared to the pure oxygen conditions in the bomb

293 calorimeter. Another complication is the thickness of different materials in the cone testing,

294 leading to higher total heat released when assessed per unit area. The heat transfer conditions

295 will change depending on the thickness of the material e.g. whether or not the material is

296 thermally thin or not, and thus more heavily influenced by boundary conditions.

The change in incident heat flux can lead to differences in the burning behaviour depending on 297 the type of material. This behaviour is well known for many polymer-based materials [15]. The 298 results of peak heat release rate for all materials at three incident heat fluxes - 35, 50 and 60, or 299 80 kW m^{-2} in some rare cases – are shown in Fig. 4. 300

The change in peak heat release rate (PHRR) is relatively constant for the ACPs with inorganic 301

components. Many of the materials converge on the same PHRR ($\sim 200 \text{ kW m}^{-2}$) when exposed 302 to 60 kW m⁻². The significantly higher PHRR for thermoplastics at 60 kW m⁻² exposure is 303

concerning since it suggests higher burning rates in the worst cast scenarios. Higher heat release 304 rates increase the flame length which in turn increases the length preheated by the flame. This 305

306 may lead to accelerating flame spread velocities which can propagate rapidly up a building.

307 The results of the polyester wool insulation, INS03, are poor due to the melting and regression of the surface. Furthermore, the material is highly heterogeneous leading to inconsistencies in the 308 peak heat release rate. In contrast, the superior manufacturing quality and uniformity of 309

expanded polystyrene, INS04, shows a more consistent trend despite the same difficulties with

- 310 311 melting and surface regression. One of the polyurethane-based polyisocyanurate (PIR) cellular
- 312 foams, INS05, shows a substantial decrease when exposed to higher heat fluxes. The formulation
- 313 of PIR foams is highly complicated, and often a plateau in the behaviour is noted at moderate to

314 high heat fluxes [16]. This is due to the extremely low thermal inertias, the chemical

composition, and the formation of a protective char. At higher heat fluxes, the char is generated 315

more rapidly and less pyrolysis gases released in the initial stages of exposure. The other 316

insulation materials otherwise show a typical relationship with the incident heat fluxes. The 317

highest heat release rates are consistently recorded for INS06, which is a rigid polyurethane 318 319 foam.

The PHRR of aromatics shows little dependence in the incident heat flux. The charring nature of 320

321 the materials means that the char layer which forms will begin to reduce the heat flux from the

cone heater received by the material in-depth. As a result, heat is propagated by the hot char at a 322

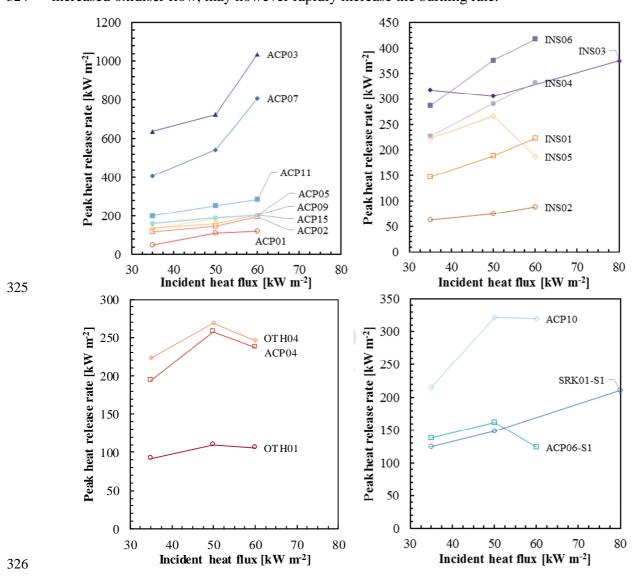


Fig. 4. Peak heat release rate for various incident heat fluxes in the cone calorimeter – ACPs (top
left), insulations (top right), aromatics (bottom left), and thin films (bottom right). It should be
noted that the magnitude of the ordinate axis is not consistent between plots.

Consistent behaviour is recorded in the PHRR of the weatherproofing membrane, SRK01due to 330 the high quality manufacturing process which guarantees a constant thickness of material. For 331 the other two thin films, ACP06 and ACP10, then the adhesive is not constant along the 332 333 thickness of a panel, or between panels. The change in resin quantity is known from the mass measurements of each sample, and thickness measurements using digital callipers. The net result 334 335 of this is that there is large variability in the results. This means that the performance is dictated more by the quantity of resin on a specific panel than by the incident heat flux. For ACP10, the 336 estimated resin mass was approximately in the order of 1-2 times higher in 50 kW m⁻² than the 337

338 other heat fluxes. Only a limited number of samples were received, and thus this error could not

- and easily be eliminated. These materials are a clear example where additional work is required but
- 340 which are completely neglected. They are common replacement materials for "flammable"
- 341 cladding (e.g. ACP03) but there is no assessment of their fire performance. These materials can
- only be used if their performance is known and quantified, so the fire risk can be assessed.

343 **7. Model application**

344 Ignition and heat release are two fundamental aspects in flame spread, particularly for vertical or

345 wind-aided flame spread. The application of a simple model allows insight into the potential

346 flame spread performance of cladding materials by accounting for the combined contributions of 347 the ignitability and the burning behaviour.

The steady flame spread velocity for concurrent flow conditions for a thermally thick solid is given by Eq. (1) [17]:

$$v_{p} = \frac{4}{\pi} \frac{\dot{q}_{f}^{\prime\prime 2} (x_{f} - x_{p})}{k\rho c \left(T_{ig} - T_{\infty}\right)^{2}}$$
(1)

350 Where v_p is the spread velocity, \dot{q}_f'' is the heat from the flame over the pyrolysis length $x_f - x_p$,

351 the term x_f is the flame height, x_p is the pyrolysis height, the lumped parameter $k\rho c$ is the

352 thermal inertia, T_{ig} is the ignition temperature and T_{∞} is the ambient temperature. Quintiere *et al.*

[18] found the following relationship for the flame height against a vertical wall (Eq. (2):

$$x_f = k_f \dot{Q}_f'' x_p \tag{2}$$

- 354 Where k_f is an empirical constant and \dot{Q}''_f is the heat release per unit area of the material. The
- 355 latter is obtained from the cone calorimeter testing, using the peak heat release rate for tests with
- an incident heat flux of 50 kW m⁻². Substituting Eq. (2) into Eq. (1) yields Eq. (3):

$$\frac{v_p}{x_p} = \frac{4}{\pi} \frac{\dot{q}_f^{\prime\prime}{}^2 (k_f \dot{Q}_f^{\prime\prime} - 1)}{(T_{ig} - T_{\infty})^2 kpc}$$
(3)

357 Which gives an estimate of the flame spread velocity for a given pyrolysis height. This contains

two parameters, among others, which have been drawn out by other authors. Quintiere *et al.* [18] highlighted the significance of the *a* parameter in describing the contribution of the heat release of material to the upward flame spread propagation, Eq. (4):

$$a = k_f \dot{Q}_f'' - 1 \tag{4}$$

While Tewarson [14] has given the thermal response parameter (*TRP*) as a fundamental material property to describe ignitability and hence subsequent flame propagation, Eq. (5):

$$TRP = (T_{ig} - T_{\infty})\sqrt{k\rho c}$$
⁽⁵⁾

- 363 A critical condition can further be highlighted as the '*a*' parameter tends to zero. Rearranging
- Eq. (4) for a = 0 then gives an estimation of the critical heat release rate required to maintain
- 365 positive, i.e. accelerating, flame spread. This is found to be $\dot{Q}_{f}^{\prime\prime} = 100-160 \text{ kW m}^{-2}$ for values of

366 $k_f = 0.006 - 0.01 \text{ kW}^1 \text{ m}^2$. Thus, in cases where the heat release is sufficiently small then

367 upward flame spread is predicted to not occur.

ID	Category	a -	$\frac{TRP}{\text{kW s}^{1/2} \text{ m}^{-2}}$	v_p/x_p
		Eq. (4)	Eq. (5)	Eq. (3)
INS02	Cellular	-0.25	112	-15.58
OTH01	Aromatic	0.09	613	0.19
ACP01	ACP	0.10	602	0.21
ACP15	ACP	0.59	552	1.55
ACP02	ACP	0.45	459	1.71
ACP09	ACP	0.85	527	2.44
ACP05	ACP	0.90	413	4.18
ACP06-S1	Thin film	0.62	307	5.20
ACP11	ACP	1.55	402	7.62
INS03	Non-cellular	2.05	437	8.56
ACP04	Aromatic	1.57	352	10.05
OTH04	Aromatic	1.68	320	13.04
INS04	Non-cellular	1.91	301	16.71
SRK01-S1	Thin film	0.49	115	29.21
ACP10	Thin film	2.22	243	29.88
ACP03	ACP	6.25	300	55.05
ACP07	ACP	4.43	244	59.43
INS01	Cellular	0.88	85	98.51
INS05	Cellular	1.67	116	98.94

Table 2. Summary of computed properties relevant to vertical flame spread.

370

INS06

Cellular

These properties have ultimately been calculated and summarised for all the cladding materials 371 studied (Table 2). For this, k_f has been taken to be 0.01 kW⁻¹ m², and \dot{q}_f'' has been assumed a 372 constant value of 25 kW m⁻² [17,18] although values in the literature vary from 20–60 kW m⁻² 373 [19,20]. The aim of this is a comparison, and thus the selection of these constants is arbitrary. 374 The heat release of the material, $\dot{Q}_{f}^{\prime\prime}$, was taken from the peak heat release rate in the cone, as 375 described earlier. This will have a tendency to overestimate the flame spread in all cases, but will 376 be particularly conservative for the case of charring materials with high thermal inertia, namely 377 the cellular insulation foams. This is due to the fact that their peak heat release is short, while the 378 burning time is much longer as the char layer builds up. Later literature [12,21] has suggested 379 that an average peak should be taken but there is not a clear definition of what form this should 380 381 take. This would thus require assumptions about which timescale should be selected, and also how to best eliminate the effects of smouldering which will contribute heat release in the later 382 stages for some materials. For this reason, the conservative use of peak heat release rate for $\dot{Q}_{f}^{\prime\prime}$ is 383 maintained. 384

2.76

115

165.94

A negative parameter is predicted for INS02, a phenolic foam insulation. Other ACPs and

386 OTH01 also have values close to zero (i.e. <1.0), suggesting little potential for flame spread. On

the other end of the scale, the thermoplastics and the insulation foams with very low thermal

inertias are expected to have rapid rates of spread. This is based on the very high heat release

rates leading to large flame heights for the thermoplastics, and rapid surface heating for the

insulations due to their thermal inertia. These predictions have an apparent good qualitativeagreement with results obtained in vertical Lateral Ignition and Flame spread Tests (LIFT).

agreement with results obtained in vertical Lateral Ignition and Flame spread Tests (LIFT).
 However, until detailed analysis is performed on the vertical flame spread then a full comparison

and assessment cannot be made.

394 The two ACPs with only aluminium hydroxide as the filler, ACP02 and ACP11, show vastly

different behaviour. This suggests that the addition of vinyl acetate in ACP02 would significantly

inhibit the propensity for flame spread. The magnesium hydroxide-based ACPs – ACP15,

ACP09 and ACP05 – all suggest little spread potential but there is a wide range for these

398 materials. The aromatics – ACP04, OTH01 and OTH04 – show a wide range of potential flame

399 spread. The phosphorous-based flame retardant, high density and high phenol resin content of

400 OTH01 contribute to very low heat release and a high charring yield. Conversely, both ACP04

and OTH04 contain no retardants and may be expected to spread flame in the event of a fire.

402 Ultimately, these materials are included as part of a system and there will be complicated

403 interactions between the different elements. Some work has been performed [22] to investigate

the interactions between different ACPs and insulations separated by a cavity, which has also
 been represented by the seven full-scale tests commissioned by the Government in the UK [23].

406 The intermediate-scale tests gave the opportunity to identify the contribution of individual

407 components, which can be tied into the Cladding Materials Library data and the analysis here.

408 Qualitatively, the results presented in the simple model here are in agreement with the behaviour

in the intermediate-scale tests, the large-scale tests commissioned in the UK, and large-scale tests

410 performed as part of this project. More thorough analysis is required and significantly more

411 testing is required to robustly connect material-level and full-scale façade fire behaviour.

Through methodical and thorough understanding of the materials and systems used, the eventual
development of simple models may be possible. This allows engineers to adequately design

414 façade systems, instead of using arbitrary metrics such as polyethylene content which provide no

415 evidence of performance. Optimisation of buildings by balancing a flammability index with

416 other design objectives [24] will enable more efficient and effective buildings in the future.

417

418 **8.** Conclusions

- The cladding crisis encompasses all materials in the system, and is not limited to ACPs.
 The organic content is shown to be a poor indicator of fire performance and ignitability
 for ACPs, and has no application to non-ACPs, which account for around half of the
 materials. For rapid initial screening, the TGA residue in nitrogen appears to offer some
 improvement in the correlation with peak heat release rate. TGA tests are rapid, require
 little material from buildings, and require relatively little sample preparation.
- A systematic assessment of the fire behaviour of different components in a cladding
 system have been shown and described. The different components are shown to have

- 427 very different performances, and even within a single category there is a wide range of428 performance.
- A simple model to inform on potential vertical flame spread identified materials likely to undergo rapid spread rates and those where spread is less likely to occur. Some phenolic-based materials and heavily retarded charring-forming materials were indicated to not promote spread, while pure thermoplastics, cellular insulation and some thin film organics were expected to perform poorly. There is apparent good agreement with the vertical flame spread LIFT results but this requires in-depth analysis of the flame spread 435
- Further work is required to understand the interaction between materials and effects
 observed at larger-scales. Material-level analysis acts as an initial step in building
 knowledge, and ensuring maximum value can be gained from expensive full-scale tests.

440 9. Acknowledgements

- 441 This work was generously supported by the Queensland Government Department of Housing
- 442 and Public Works. A number of individuals at the University of Queensland are acknowledged
- 443 for their work on this project, including D. Lange, C. Maluk, T. Do, J. Numapo, A. Solarte, C.
- 444 Montoya Giraldo, S. Barker, R. Fritz, S. Matthews, M. L. Ramadhan, A. Rubio Gomez, S.
- 445 Roopra, V. Gupta, H. Xu, S. Yap, J. Cadena Gomez, and B. Garvey.
- 446

439

447 **10. References**

- 448 [1] Department of Housing and Public Works Queensland Government, Guideline For
 449 assessing buildings with combustion cladding, Version 2, (2019) 1–58.
 450 http://www.hpw.qld.gov.au/SiteCollectionDocuments/GuidelineAccessCombustibleBuildi
 451 ngs.pdf.
- Ings.pdf.
 J.P. Hidalgo, M.S. McLaggan, A.F. Osorio, M. Heitzmann, C. Maluk, D. Lange, J.
 Carrascal, J.L. Torero, Protocols for the Material Library of Cladding Materials Part I:
 Framework, UQMLCM2019-01, St Lucia, Australia, 2019.
- 455 https://espace.library.uq.edu.au/view/UQ:733236.
- 456 [3] M.S. McLaggan, J.P. Hidalgo, A.F. Osorio, M. Heitzmann, J. Carrascal, D. Lange, C.
 457 Maluk, J.L. Torero, The Material Library of Cladding Materials, Data Collection, (2019).
 458 doi:10.14264/uql.2019.441.
- J.P. Hidalgo, M.S. McLaggan, A.F. Osorio, M. Heitzmann, C. Maluk, D. Lange, J.
 Carrascal, J.L. Torero, Protocols for the Material Library of Cladding Materials Part IV:
 Use and interpretation, UQMLCM2019-04, St Lucia, Australia, 2019.
 https://espace.library.uq.edu.au/view/UQ:0aec94c.
- 463 [5] M.S. McLaggan, J.P. Hidalgo, M. Heitzmann, A.F. Osorio, C. Maluk, D. Lange, J.
 464 Carrascal, J.L. Torero, Protocols for the Material Library of Cladding Materials Part II:
 465 Sample preparation and testing methodologies, UQMLCM2019-02, St Lucia, Australia,
 466 2019. https://espace.library.uq.edu.au/view/UQ:e4fe2d0.
- 467 [6] M. Heitzmann, M.S. McLaggan, J.P. Hidalgo, A.F. Osorio, C. Maluk, D. Lange, J.
 468 Carrascal, J.L. Torero, Protocols for the Material Library of Cladding Materials Part III:
 469 Sensitivity studies, UQMLCM2019-03, St Lucia, Australia, 2019.

470 https://espace.library.uq.edu.au/view/UQ:1d87ca0. Internation Standards Organisation, ISO 11358-1: Plastics -- Thermogravimetry (TG) of 471 [7] 472 polymers -- Part 1: General principles, (2014). [8] British Standards Institution, BS EN ISO 1716:2010 Reaction to fire tests for products — 473 Determination of the gross heat of combustion (calorific value), Brussels, 2010. 474 475 [9] British Standards Institution, BS ISO 5660-1:2015. Reaction-to-fire tests — Heat release, smoke production and mass loss rate. Part 1: Heat release rate (cone calorimeter method) 476 477 and smoke production rate (dynamic measurement), Brussels, 2015. R. Long, J.L. Torero, J. Quintiere, A.C. Fernandez-Pello, Scale And Transport 478 [10] Considerations On Piloted Ignition Of PMMA, Fire Saf. Sci. 6 (2000) 567–578. 479 doi:10.3801/IAFSS.FSS.6-567. 480 D.D. Drysdale, Fundamentals of the Fire Behaviour of Cellular Polymers, Cell. Polym. 4 481 [11] 482 (1985) 405-419. doi:10.1007/978-94-009-3443-6_4. T.G. Cleary, J.G. Quintiere, Flammability Characterization of Foam Plastics. NISTIR 483 [12] 484 4664, Gaithersburg, MD, 1991. doi:10.6028/NIST.IR.4664. J.P. Hidalgo, J.L. Torero, S. Welch, Experimental Characterisation of the Fire Behaviour 485 [13] of Thermal Insulation Materials for a Performance-Based Design Methodology, Fire 486 487 Technol. 53 (2017) 1201-1232. doi:10.1007/s10694-016-0625-z. 488 [14] A. Tewarson, Flammability Parameters of Materials: Ignition, Combustion, and Fire 489 Propagation, J. Fire Sci. 12 (1994) 329-356. doi:10.1177/073490419401200401. A.B. Morgan, M. Bundy, Cone calorimeter analysis of UL-94 V-rated plastics, Fire Mater. 490 [15] 31 (2007) 257-283. doi:10.1002/fam.937. 491 J.P. Hidalgo, J.L. Torero, S. Welch, Fire performance of charring closed-cell polymeric 492 [16] 493 insulation materials: Polyisocyanurate and phenolic foam, Fire Mater. (2018) 1–16. 494 doi:10.1002/fam.2501. K. Saito, J.G. Quintiere, F.A. Williams, Upward Turbulent Flame Spread, Fire Saf. Sci. 1 495 [17] (1986) 75-86. doi:10.3801/IAFSS.FSS.1-75. 496 497 J.G. Quintiere, M.T. Harkleroad, Y. Hasemi, Wall Flames and Implications for Upward [18] 498 Flame Spread, Combust. Sci. Technol. 48 (1986) 191-222. 499 doi:10.1080/00102208608923893. G. Grant, D. Drysdale, Numerical modelling of early flame spread in warehouse fires, Fire 500 [19] Saf. J. 24 (1995) 247–278. doi:10.1016/0379-7112(95)00022-L. 501 Y.P. Lee, M.A. Delichatsios, G.W.H. Silcock, Heat flux distribution and flame shapes on 502 [20] the inert facade, Fire Saf. Sci. (2008) 193-204. doi:10.3801/IAFSS.FSS.9-193. 503 T. Cleary, J. Quintiere, A Framework For Utilizing Fire Property Tests, Fire Saf. Sci. 3 504 [21] (1991) 647-656. doi:10.3801/IAFSS.FSS.3-647. 505 506 [22] B. Garvey, J. Ogilvie, J. Carrascal, D. Lange, C. Maluk, M.S. McLaggan, A.F. Osorio, J.L. Torero, J.P. Hidalgo, Experimental methodology to study the fire contribution of 507 cladding materials, in: S. Grayson (Ed.), Proc. Interflam, Interscience Communications 508 Ltd, London, UK, 2019. 509 BRE Global, BRE Global Client Report – BS8414-1:2015+A1:2017 test, DCLG test 1, 510 [23] 511 Watford, UK, 2017. https://www.gov.uk/government/uploads/system/uploads/attachment_data/file/648789/DC 512 LGtest1_BS_8414_Part_1_test_report_Issue1.2.pdf. 513 M. Bonner, G. Rein, Flammability and Multi-objective Performance of Building Façades: 514 [24] Towards Optimum Design, Int. J. High-Rise Build. 7 (2018) 363-374. 515

516 Figure captions

- 517
- 518 Fig. 1. Heat release rate per unit area as a function of time for ACPs (top left), insulations (top
- right), aromatics (bottom left) and thin film samples (bottom right).
- Fig. 2. Polymer content against critical heat flux for flaming ignition (top left), apparent thermalinertia (top right), and TRP (bottom).
- Fig. 3. Flammability trends of organic content against peak HRR (top left), inert residue at 800
 °C against peak HRR (top right), and heat of combustion against the total heat released (bottom).
- 524 Fig. 4. Peak heat release rate for various incident heat fluxes in the cone calorimeter ACPs (top
- 525 left), insulations (top right), aromatics (bottom left), and thin films (bottom right). It should be
- 526 noted that the magnitude of the ordinate axis is not consistent between plots.

Journal Prevé

Declaration of interests

 \boxtimes The authors declare that they have no known competing financial interests or personal relationships that could have appeared to influence the work reported in this paper.

□The authors declare the following financial interests/personal relationships which may be considered as potential competing interests:

Johnsterk